

## TSP7 - UK Reserve Forces and MOD Sponsored Cadet Forces



1 April 2012

# Ministry of Defence

## Statistical release

Revised: 28 November 2012 Original Publication Date: 17 May 2012

| Contents Summary |   |    |  |  |  |
|------------------|---|----|--|--|--|
| Comment          | ary   | 1  |  |  |  |
| UK Reser         |   |    |  |  |  |
| Table 1          | UK Reserve Forces<br>Strengths  | 3  |  |  |  |
| Table 2          | Naval Service Reserve<br>Forces Strengths                                     | 4  |  |  |  |
| Table 3          | Army Reserve Forces<br>Strengths  | 5  |  |  |  |
| Table 4          | Royal Air Force<br>Reserve Forces<br>Strengths                                | 6  |  |  |  |
| Table 5          | Relative Strength of<br>Reserve Forces by<br>Type                             | 7  |  |  |  |
| MOD Spo          | nsored Cadet Forces   |    |  |  |  |
| Table 6a         | Community Cadet<br>Forces Strengths   | 9  |  |  |  |
| Table 6b         | Combined Cadet<br>Forces Strengths  | 9  |  |  |  |
| Table 7          | Community Cadet<br>Forces Cadets<br>strengths by Service,<br>age and sex      | 10 |  |  |  |
| Table 8          | Combined Cadet Force<br>Cadets Strengths by<br>Service, age and sex           | 12 |  |  |  |
| Cadet For        | ce Adult Volunteer  |    |  |  |  |
| Table 9a         | Community Cadet<br>Forces Adult   | 14 |  |  |  |
| Table 9b         | Volunteers Strengths<br>Combined Cadet Force<br>Adult Volunteers<br>Strengths | 14 |  |  |  |

The UK Reserve Forces and MOD Sponsored Cadet Forces publication contains figures on strength of the UK Reserve Forces and Sponsored Cadet Forces.

The UK Reserve Forces tables provide information about the patterns of change in the composition of the UK's Reserve Forces for the three most recent years, and historic 5-year, 10-year, and 20-year figures provide context. The MOD Sponsored Cadet tables present information on the strength of the Combined Cadet Force and the Community Cadet Forces by age and sex, including adult instructors. Time series tables provide information for the three most recent years, plus historic 5-year and 10-year figures.

### **UK Reserve Forces Key Points**

- The strength of the UK Volunteer Reserve forces (excluding University Units), was 29,960 at 1 April 2012, a decrease of 1,220 on 1 April 2011.
- The strength of the Naval Service Volunteer Reserve, comprising the Royal Naval Reserve and the Royal Marine Reserve and including University Units, was 2,570 at 1 April 2012, an increase of 30 on 1 April 2011.
- The strength of the Army Volunteer Reserve, including University Units was 31,160 at 1 April 2012, a decrease of 240 on 1 April 2011.
- The strength of the Royal Air Force Volunteer Reserve, including University Units was 2,450 at 1 April 2012, a decrease of 10 on 1 April 2011.

## MOD Sponsored Cadet Forces Key Points

- The Community Cadet Forces strength was 94,730 and the Combined Cadet Force strength was 45,020 (exc Cadet Forces Adult Volunteers). The Army Cadet Force had the largest proportion of cadets, followed by the Air Training Corps and then the Sea Cadet Corps.
- The Community Cadet Forces instructor strength was 24,080, a decrease of 430 since April 2011. The Combined Cadet Force Instructor strength decreased by 3.3 per cent to 2,100.

#### Further Information: DASA Tri Service

Tel: 020-721-78896 Email: dasa-quad-enquiries@mod.uk

General Public Enquiries: www.dasa.mod.uk

## Contents

|          |         | Introduction, Key Points, Sources and Data Quality Notes                                   | 1  |
|----------|---------|--|----|
| Reserve  | Force   | es Strengths   |    |
| Table    | 1       | UK Reserve Forces at 1 April 2012  | 3  |
| Table    | 2       | Naval Service Reserve Forces at 1 April in each year                                       | 4  |
| Table    | 3       | Army Reserve Forces at 1 April in each year  | 5  |
| Table    | 4       | Royal Air Force Reserve Forces at 1 April in each year                                     | 6  |
| Relative | Stren   | gths   |    |
| Table    | 5       | Relative Strength of Reserve Forces by Type  | 7  |
| Historic | al Stre | ngths  |    |
| Chart    | 1       | Strength of Volunteer Reserves by Service 1992 – 2012                                      | 8  |
| Cadet F  | orces   | Strengths  |    |
| Table    | 6a      | Community Cadet Forces strengths at 1 April each year                                      | 9  |
| Table    | 6b      | Combined Cadet Force strengths at 1 April each year  | 9  |
| Table    | 7       | Community Cadet Forces Cadets strengths by Service, age and sex at 1 April 2012            | 10 |
| Chart    | 2 - 4   |  | 11 |
| Table    | 8       | Combined Cadet Force Cadets strengths by Service, age and sex at 1 April 2012              | 12 |
| Chart    | 5 - 8   |  | 13 |
| Table    | 9a      | Community Cadet Force Adult Volunteers (CFAV) strengths by Service and sex at 1 April 2012 | 14 |
| Table    | 9b      | Combined Cadet Force Adult Volunteers (CFAV) strengths by Service and sex at 1 April 2012  | 14 |

Due to ongoing validation of data from the Joint Personnel Administration system, Naval Service Reserves data for 2008 onwards are not sourced from DASA's JPA extracts. Army Reserves and RAF Reserves data for 2010 and 2011 are provisional and subject to review.

## Symbols and conventions

p denotes provisional

- r denotes revised
- .. denotes not available
- \* denotes not applicable
- denotes zero or rounded to zero

Due to the rounding methods used, figures may not always equal the sum of the parts. When rounding to the nearest 10, numbers ending in 5 have been rounded to the nearest multiple of 20 to prevent systematic bias. Percentages are calculated based on unrounded figures, and where a percentage is based on fewer than 5 instances, it is suppressed and denoted by '-'.

## **Revision - Royal Air Force Regular Reserves**

Data for Air Force Reserve Officers and Air Force Reserve Other Ranks has been revised. This revision affects data from 2006 to 2012 and has had a far greater effect on data for Other Ranks than it has for Officers. Since the introduction of the Joint Personnel Administration system, data for a number of RAF Regular Reserve Forces personnel had not been entered into the system until a recent correction exercise was carried out.

The following table shows the changes that have occurred to the data since the system has been updated.

|                     |  | 2002                           | 2007                         | 2010                         | 2011                         | 2012                         |
|---------------------|--|--------------------------------|------------------------------|------------------------------|------------------------------|------------------------------|
| Revised<br>Figures  | Air Force Reserve<br>Officers<br>Other Ranks | <b>12,700</b><br>590<br>12,120 | <b>7,950</b><br>380<br>7,570 | <b>7,200</b><br>340<br>6,860 | <b>6,900</b><br>310<br>6,600 | <b>6,660</b><br>300<br>6,360 |
| Previous<br>Figures | Air Force Reserve<br>Officers<br>Other Ranks | <b>12,700</b><br>590<br>12,120 | <b>7,350</b><br>370<br>6,980 | <b>5,420</b><br>310<br>5,110 | <b>5,120</b><br>280<br>4,840 | <b>4,870</b><br>270<br>4,600 |
| Difference          | Air Force Reserve<br>Officers<br>Other Ranks | -                              | <b>600</b><br>10<br>590      | <b>1,780</b><br>30<br>1,750  | <b>1,780</b><br>30<br>1,760  | <b>1,790</b><br>30<br>1,760  |

## Changes to TSP7 in 2012

In accordance with an agreement made between DASA and the UK Statistics Authority, Cadets strengths were not included in TSP 7 in 2010 and 2011. DASA produced standalone reports on Cadets strengths for these years, which are available on DASA's website. The management information systems and processes for obtaining Cadets data have now improved sufficiently to enable publication of the Cadets information alongside the Reserves information in TSP7.

Due to Departmental restructuring, the data source for Naval Service Reserves information was discontinued in 2012. Consequently DASA has not been able to obtain full information on the Royal Marine Reserve or University Royal Naval Units in time for the 2012 publication, and the relevant tables (1 and 2) are annotated accordingly. Work is continuing within the Department to improve the reporting of Reserves information, and as and when the missing information becomes available, DASA will re-issue this publication.

## Introduction

This is an annual publication containing information on the strength of UK Reserve Forces, including Regular and Volunteer Reserves, and MOD Sponsored Cadet Forces, broken down by Service. It uses data from the Ministry of Defence Joint Personnel Administration System (JPA) and single Service systems.

The Reserves tables provide information about the patterns of change in the composition of the UK's Reserve Forces for the three most recent years. Historic 5-year, 10-year, and 20 year figures are also presented to provide context.

The Cadets tables provide information about the strength of the Combined Cadet Force and the Community Cadet Forces by age and sex. There are also time series tables which provide information on the patterns of change in the composition of the Cadet Forces in the three most recent years. Historic 5-year and 10-year figures are presented for comparison. The Sponsored Cadet Forces comprise the Combined Cadet Force and the Community Cadet Forces (Sea Cadet Corps, Army Cadet Force and Air Training Corps). The Cadet Forces are not part of the Armed Forces although some Cadet Force Officers are members of the Reserve Forces, and others are granted honorary Officer status. Despite this, no member of the Cadet Forces has any liability for military service or compulsory training in the Regular or Reserve Forces.

## Sources and Data Quality Notes

## **Regular Reserve**

Data on Naval Service and Army Regular Reservists at 1 April 2010, 2011, and 2012, and Royal Air Force Individuals Liable to Recall at 1 April 2010, 2011, and 2012 are not included in this publication. Tri-Service Regular Reserve data were not migrated across from legacy systems onto the Joint Personnel Administration (JPA) system, and any data subsequent to its introduction have been sourced from the single Services where available. The absence of Naval Service Regular Reserve data in 2006 was caused by the disestablishment of the secretariat responsible for the compilation of Naval Service Reserve data. In 2008, data were compiled by a reorganised secretariat, however concerns over the quality of the source data prohibited publication of the 2009, 2010, 2011 and 2012 Naval Service Regular Reserve data.

Due to discontinuity in time series data, no graphs for Regular Reserve data are presented.

## **Volunteer Reserve**

Volunteer Reserve data appear on the JPA system, however there are known issues with the quality of the data. Naval Service Volunteer Reserve data at 1 April 2008 onwards were therefore sourced directly from the Naval Service. Army and Royal Air Force Volunteer Reserve data for 2008 onwards were sourced from JPA, however validation is ongoing and as such the figures presented here are provisional.

The Ministry of Defence is undertaking to improve the quality of Reserves data and it is hoped that this will result in an expanded and more robust TSP7 publication in future years.

## **Background Quality Report for TSP7**

DASA will publish a background quality report for TSP7 on its website by the end of June 2012. This report will provide more detail on the data quality issues outlined above and include plans for improvements.

## <u>Feedback</u>

DASA welcomes feedback on our statistical products. If you have any comments or questions about this publication or about DASA statistics in general, you can contact us as follows:

Contact DASA (Tri Service) Tel. 0207 217 8896 Email <u>dasa-quad-enquiries@mod.uk</u> Visit our website at <u>www.dasa.mod.uk</u> and complete the feedback form.

### Table 1 - UK Reserve Forces at 1 April 2012<sup>1</sup>

#### 1 April 2012

Number

|   | All<br>Services   | Naval<br>Service               | Army   | Royal<br>Air Force   |
|---|---|--------------------------------|--|--|
| Total Reserves  |   |                                |  |  |
| Regular Reserve Forces  |   |                                |  |  |
| Regular Reserve ForcesMale OfficersFemale OfficersMale Other RanksFemale Other RanksIndividuals liable to RecallMale OfficersFemale OfficersMale OfficersMale Other RanksFemale Other RanksFemale Other RanksFemale Other RanksFemale Other RanksFemale Other RanksFemale Other Ranks | •<br>•<br>•<br>•<br>•<br>•<br>•<br>•<br>•<br>•<br>•<br>•<br>•<br>•<br>•<br>•<br>•<br>•<br>• | ••<br>••<br>••<br>••<br>*<br>* | ••<br>••<br>••<br>••<br>*<br>*                   | 6 660 r<br>240 <sup>r</sup><br>50 <sup>r</sup><br>5 220 <sup>r</sup><br>1 150 <sup>r</sup><br><br><br> |
| Volunteer Reserves  |   |                                | 31 160   | 2 460  |
| <b>Volunteer Reserve</b><br>Male Officers<br>Female Officers<br>Male Other Ranks<br>Female Other Ranks  | <b>30 570</b><br><br><br>   | 2 570<br><br><br>              | <b>26 640</b><br>3 630<br>790<br>19 600<br>2 620 | <b>1 360</b><br>130<br>30<br>1 010<br>200  |
| <b>University Units</b><br>Male<br>Female   | <br>  | <br><br>                       | <b>4 520</b><br>3 370<br>1 150                   | <b>1 100</b><br>710<br>380   |

Source: DASA (Tri-Service)

1. Includes trained and untrained personnel. Includes Mobilised/Activated reservists but excludes personnel serving in an FTRS role. For more information see tables 2-4.

r Due to a processing error, the number of RAF Regular Reserves has been under-reported in this publication. Following a data correction exercise, the Regular Reserves total has increased by 1,790 as a result of increases in each of the subcategories. Please see the introduction for more details.

#### Number

|   | 1992   | 2002   | 2007   | 2010  | 2011  | 2012               |
|---|--------|--------|--------|-------|-------|--------------------|
| Total Reserves - Naval Service <sup>1</sup> | 39 580 | 31 500 |        |       |       |                    |
| Regular Reserves                            | 32 560 | 26 520 |        |       |       |                    |
| Royal Fleet Reserve                         | 18 440 | 13 170 | 13 210 |       |       |                    |
| Officers                                    | 11 870 | 8 940  | 8 800  |       |       |                    |
| of which mobilised                          |        |        | -      | -     | -     | -                  |
| Other Ranks                                 | 6 570  | 4 230  | 4 410  |       |       |                    |
| of which mobilised                          |        |        | -      | -     | -     | -                  |
| Recall Reserve                              | 14 120 | 13 350 |        |       |       |                    |
| Officers                                    | *      | *      | *      | *     | *     | *                  |
| Other Ranks                                 | 14 120 | 13 350 |        |       |       |                    |
| Volunteer Reserves <sup>1</sup>             | 7 030  | 4 980  | 3 680  | 3 590 | 3 230 | 2                  |
| RNR and RMR (excl URNU)                     | 7 030  | 4 140  | 2 970  | 2 930 | 2 540 | 2 570 <sup>2</sup> |
| Officers                                    | 1 870  | 1 130  | 980    | 900   | 680   |                    |
| of which mobilised                          |        |        | 30     | 40    | 40    |                    |
| Other Ranks                                 | 5 160  | 3 010  | 1 990  | 2 030 | 1 870 |                    |
| of which mobilised                          |        |        | 50     | 110   | 100   |                    |
| University Royal Naval Units <sup>1</sup>   |        | 840    | 710    | 660   | 680   |                    |

Source: DASA (Tri-Service)

RNR = Royal Naval Reserve; RMR = Royal Marine Reserve

1. University Royal Naval Unit data are only available from 1997. Totals before 1997 do not include URNU. Data for 2012 are not available.

2. It is currently not possible to identify the numbers of officers and other ranks in the Royal Marine Reserve. Therefore the totals for Naval Service reserve officers and other ranks in 2012 are not available.

Number

|  | 1992                                      | 2002   | <b>2007</b> <sup>2</sup>                                     | <b>2010</b> <sup>3</sup>  | <b>2011</b> <sup>3</sup>  | <b>2012</b> <sup>3</sup>                       |
|--|---|--|--|---|---|--|
| Total Reserves - Army  | 259 860                                   | 201 970  | 158 610  |   |   |  |
| Regular Reserves   | 188 540                                   | 161 060  | 121 820  |   |   |  |
| Army Reserve<br>Officers <sup>4</sup><br>of which mobilised<br>Other Ranks   | <b>63 140</b><br>10 020<br><br>53 130     | <b>33 350</b><br>9 940<br>20<br>23 410         | <b>33 760</b><br>9 950<br>10<br>23 810                       | <br><br>_ p   | <br><br>_ p   | <br><br>-                                      |
| of which mobilised   |   | 23410  | 110  | <br>30 <sup>p</sup>   | <br>20 <sup>p</sup>   | <br>20   |
| Individuals liable to Recall <sup>5</sup><br>Officers<br>Other Ranks   | <b>125 390</b><br>*<br>125 390            | <b>127 710</b><br>*<br>127 710                 | <b>88 060</b><br>*<br>88 060                                 | <br>*<br>   | ••<br>*<br>••   | ••<br>*  |
| Volunteer Reserves Total   | 71 330                                    | 40 900   | 36 790   | 33 130 <sup>p</sup>   | 31 420 <sup>p</sup>   | 31 160   |
| Volunteer Reserves <sup>6</sup><br>Officers<br><i>of which mobilised</i><br>Other Ranks<br><i>of which mobilised</i> | <b>70 090</b><br>7 770<br>-<br>62 320<br> | <b>34 930</b><br>5 590<br>120<br>29 340<br>420 | <b>30 640</b><br>5 100<br><i>150</i><br>25 550<br><i>870</i> | <b>27 410</b> <sup>p</sup><br>4 220 <sup>p</sup><br>210 <sup>p</sup><br>23 120 <sup>p</sup><br>1 170 <sup>p</sup> | <b>25 820</b> <sup>p</sup><br>4 150 <sup>p</sup><br>230 <sup>p</sup><br>21 660 <sup>p</sup><br>1 230 <sup>p</sup> | <b>25 420</b><br>4 020<br>200<br>21 400<br>980 |
| Non-Regular Permanent Staff (NRPS)<br>Officers<br>Other Ranks  | 1 240<br>380<br>860                       | 1 140<br>340<br>800                            | 1 090<br>170<br>920  | 1 550 <sup>p</sup><br>550 <sup>p</sup><br>1 000 <sup>p</sup>  | 1 460 <sup>p</sup><br>500 <sup>p</sup><br>950 <sup>p</sup>  | 1 220<br>400<br>820                            |
| <b>Officer Training Corps (excl. NRPS)</b><br>Group A<br>Group B   | ••<br>••<br>••                            | <b>4 840</b><br>110<br>4 730                   | <b>5 060</b><br>60<br>5 000                                  | <b>4 140</b> <sup>p</sup><br>*<br>4 140 <sup>p</sup>  | <b>4 120</b> <sup>p</sup><br>*<br>4 120 <sup>p</sup>  | <b>4 520</b><br>*<br>4 520                     |

Source: DASA (Tri-Service)

- 1. Officer figures from April 1998 to April 2004 are provisional estimates which include FTRS personnel.
- 2. Army reserves data for 2007 are at 1 March, due to the introduction of the Joint Personnel Administration
- 3. Since the introduction of the Joint Personnel System, there have been inconsistencies within TA personnel records and the subcategories are estimated using the information available. This has meant that a number of Cadet Force Adult Volunteer personnel are recorded as having an Assignment Type of Volunteer Reserve (approx 20 to 30). These personnel are included in the Volunteer Reserve total but are not included within the individual sub-populations. The MOD is undertaking work to rectify this anomaly; see commentary for more details.
- 4. Excludes RARO V.
- 5. Comprises the Army Long Term Reserve and Army Pensioners.
- 6. Comprises Territorial Army, Ulster Defence Regiment (before 1993) and Home Service Force (1983 to 1993
- 7. Volunteer Reserves figures before 1989 include OTC and NRPS, before 1995 include OTC, and from 1998 exclude NRPS and OTC.

Due to ongoing validation of data from the Joint Personnel Administration system, all Army Reserves data in 2010 and 2011 are provisional and subject to review.

#### Table 4 - Royal Air Force Reserve Forces at 1 April in each year

|   | 1992   | 2002   | 2007                | 2010                | 2011                | 2012               |
|---|--------|--------|---------------------|---------------------|---------------------|--------------------|
| Total Reserves - Royal Air Force            | 46 580 | 42 900 | 36 150 <sup>r</sup> |                     |                     |                    |
| Regular Reserve Forces                      | 44 760 | 40 310 | 33 980 <sup>r</sup> |                     |                     |                    |
| Air Force Reserve                           | 14 450 | 12 700 | 7 950 <sup>r</sup>  | 7 200 <sup>pr</sup> | 6 900 <sup>pr</sup> | 6 660 <sup>r</sup> |
| Officers                                    | 660    | 590    | 380 <sup>r</sup>    | 340 <sup>pr</sup>   | 310 <sup>pr</sup>   | 300 <sup>r</sup>   |
| of which mobilised                          |        | -      | 10                  | 10 <sup>p</sup>     | 10 <sup>p</sup>     | 10                 |
| Other Ranks                                 | 13 790 | 12 120 | 7 570 <sup>r</sup>  | 6 860 <sup>pr</sup> | 6 600 <sup>pr</sup> | 6 360 <sup>r</sup> |
| of which mobilised                          |        | -      | 10                  | 10 <sup>p</sup>     | 20 <sup>p</sup>     | 10                 |
| Individuals liable to Recall <sup>1</sup>   | 30 310 | 27 610 | 26 030              |                     |                     |                    |
| Officers                                    |        | 26 920 | 25 010              |                     |                     |                    |
| Other Ranks                                 |        | 690    | 1 030               |                     |                     |                    |
| Volunteer Reserves                          | 1 810  | 2 590  | 2 160               | 2 700 <sup>p</sup>  | 2 450 <sup>p</sup>  | 2 460              |
| Royal Auxiliary Air Force <sup>2</sup>      | 1 810  | 1 580  | 1 250               | 1 500 <sup>p</sup>  | 1 360 <sup>p</sup>  | 1 360              |
| Officers                                    | 150    | 340    | 200                 | 160 <sup>p</sup>    | 150 <sup>p</sup>    | 160                |
| of which mobilised                          |        | 10     | 10                  | 20 <sup>p</sup>     | 10 <sup>p</sup>     | 10                 |
| Other Ranks                                 | 1 520  | 1 240  | 1 060               | 1 350 <sup>p</sup>  | 1 210 <sup>p</sup>  | 1 200              |
| of which mobilised                          |        | 70     | 190                 | 100 <sup>p</sup>    | 70 <sup>p</sup>     | 60                 |
| University Air Squadrons (UAS) <sup>3</sup> | -      | 1 000  | 910                 | 1 200 <sup>p</sup>  | 1 080 <sup>p</sup>  | 1 100              |

Number

Source: DASA (Tri-Service)

AWO = Adult Warrant Officer

1. Comprises Retired Officers and Airmen pensioners.

- 2. Includes RAF Volunteer Reserve which was subsumed into the Royal Auxiliary Air Force on 1 April 1997.
- 3. University Air Squadron data are only available from 1994. Totals before 1994 do not include UAS.
- r Due to an incorrect specification of data processing rules, the number of RAF Regular Reserves has been under-reported in this publication since the introduction of the Joint Personnel Administration system in 2006/7. Following a data correction exercise, the Regular Reserves total for 2012 has increased by 1,790, and totals for previous years have also been afflected. Mobilised reservist figures are unaffected. Please see the introduction for more details.

Due to ongoing validation of data from the Joint Personnel Administration system, all RAF Reserves data in 2010 and 2011 are provisional and subject to review.

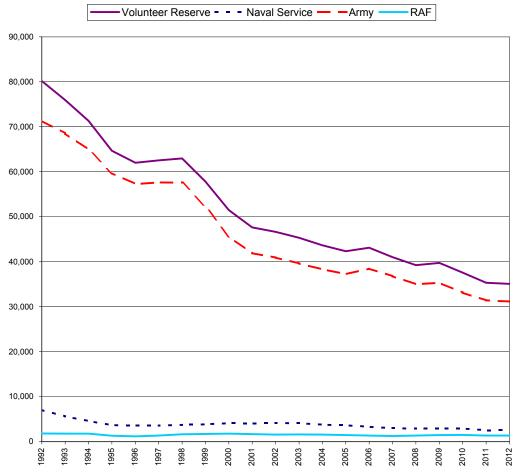
| Ind | ex | for | 199 | )2 | = 1 | 00 |
|-----|----|-----|-----|----|-----|----|
|-----|----|-----|-----|----|-----|----|

|                              | 1992 | 2002 | 2007 | 2010             | 2011             | 2012            |
|------------------------------|------|------|------|------------------|------------------|-----------------|
| Total <sup>1</sup>           | 100  | 80   |      |                  |                  |                 |
| Naval Service                | 100  | 80   |      |                  |                  |                 |
| Army <sup>1</sup>            | 100  | 78   | 61   |                  |                  |                 |
| Royal Air Force              | 100  | 92   | 78   |                  |                  |                 |
| Regular Reserve Forces       | 100  | 62   | 57   |                  |                  |                 |
| Naval Service                | 100  | 71   | 72   |                  |                  |                 |
| Army <sup>1</sup>            | 100  | 53   | 53   |                  |                  |                 |
| Royal Air Force              | 100  | 88   | 55   | 50 <sup>pr</sup> | 48 <sup>pr</sup> | 46 <sup>r</sup> |
| Individuals liable to Recall | 100  | 99   |      |                  |                  |                 |
| Naval Service                | 100  | 95   |      |                  |                  |                 |
| Army <sup>1</sup>            | 100  | 102  | 70   |                  |                  |                 |
| Royal Air Force              | 100  | 91   | 86   |                  |                  |                 |
| Volunteer Reserves           | 100  | 51   | 44   | 40 <sup>p</sup>  | 38 <sup>p</sup>  | 37              |
| Naval Service <sup>2</sup>   | 100  | 59   | 42   | 42               | 36               | 37              |
| Army <sup>1,3</sup>          | 100  | 50   | 44   | 39 <sup>p</sup>  | 37 <sup>p</sup>  | 36              |
| Royal Air Force <sup>4</sup> | 100  | 87   | 69   | 83 <sup>p</sup>  | 75 <sup>p</sup>  | 75              |

Source: DASA (Tri-Service)

- 1. Army Officer figures from April 1998 to April 2004 are provisional estimates which include FTRS personnel.
- 2. University Royal Naval Units data are unavailable before 1997, so are excluded from all the above figures.
- 3. Includes Non-Regular Permanent Staff and the Officer Training Corps. Excludes the Ulster Defence Regiment (UDR), which merged with the Royal Irish Rangers on 1 July 1992.
- 4. University Air Squadron data are unavailable before 1994, so are excluded from all the above figures.





Royal Air Force and Naval Service figures exclude University Units because data are only available for these units from 1994 and 1997 respectively.

The Ulster Defence Regiment and Home Service Force ceased to exist from 1993 and are excluded 2006 Naval Service data are unavailable and have been interpolated.

#### Table 6a - Community Cadet Forces strengths at 1 April each year

|                                     |         |         |           |         | Number  |
|-------------------------------------|---------|---------|-----------|---------|---------|
|                                     | 2002    | 2007    | 2010      | 2011    | 2012    |
| Community Cadet Forces <sup>1</sup> | 109 310 | 105 760 | 111 090   | 117 520 | 118 810 |
| Cadets                              | 88 340  | 84 790  | 88 860 II | 93 010  | 94 730  |
| Male Cadets                         | 65 510  | 60 240  | 63 720 II | 68 600  | 69 130  |
| Female Cadets                       | 22 840  | 24 550  | 25 140 II | 24 410  | 25 600  |
| Cadet Force Adult Volunteer         | 20 960  | 20 980  | 22 230    | 24 510  | 24 080  |
| Male Adult Volunteer                | 15 800  | 15 690  | 16 320    | 17 610  | 17 520  |
| Female Adult Volunteer              | 5 160   | 5 280   | 5 910     | 6 900   | 6 560   |
| Sea Cadet Corps <sup>1</sup>        | 18 150  | 12 550  | 11 910    | 18 510  | 19 050  |
| Cadets                              | 13 600  | 9 540   | 8 310     | 12 910  | 13 860  |
| Male Cadets                         | 8 800   | 6 000   | 5 500 II  | 8 550   | 9 120   |
| Female Cadets                       | 4 800   | 3 540   | 2 810     | 4 360   | 4 750   |
| Cadet Force Adult Volunteer         | 4 560   | 3 010   | 3 600     | 5 600   | 5 190   |
| Male Adult Volunteer                | 3 040   | 2 060   | 2 470     | 3 640   | 3 510   |
| Female Adult Volunteer              | 1 520   | 950     | 1 130     | 1 960   | 1 670   |
| Army Cadet Force                    | 48 410  | 53 060  | 56 450    | 53 330  | 53 490  |
| Cadets                              | 40 700  | 44 720  | 46 990    | 44 890  | 45 110  |
| Male Cadets                         | 30 710  | 31 800  | 33 540    | 33 560  | 33 490  |
| Female Cadets                       | 10 000  | 12 920  | 13 460    | 11 330  | 11 620  |
| Cadet Force Adult Volunteer         | 7 710   | 8 340   | 9 450     | 8 440   | 8 380   |
| Male Adult Volunteer                | 5 960   | 6 160   | 6 830     | 6 180   | 6 150   |
| Female Adult Volunteer              | 1 740   | 2 180   | 2 620     | 2 270   | 2 230   |
| Air Training Corps                  | 43 080  | 40 150  | 42 740    | 45 670  | 46 260  |
| Cadets                              | 34 050  | 30 520  | 33 560    | 35 210  | 35 750  |
| Male Cadets                         | 26 000  | 22 440  | 24 690    | 26 480  | 26 520  |
| Female Cadets                       | 8 040   | 8 080   | 8 870     | 8 730   | 9 230   |
| Cadet Force Adult Volunteer         | 9 040   | 9 620   | 9 180     | 10 460  | 10 510  |
| Male Adult Volunteer                | 6 800   | 7 460   | 7 020     | 7 790   | 7 860   |
| Female Adult Volunteer              | 1 900   | 2 160   | 2 160     | 2 670   | 2 660   |

Source: DCDS Pers (RF&C), Single Services

1. From 1 April 2011, Sea Cadet Corps figures include juniors (10-11 year olds) whereas they were previouly excluded.

#### Table 6b - Combined Cadet Force strengths at 1 April each year

|                             |        |        |        |        | Number |
|-----------------------------|--------|--------|--------|--------|--------|
|                             | 2002   | 2007   | 2010   | 2011   | 2012   |
| Combined Cadet Force        | 42 980 | 44 780 | 46 210 | 47 040 | 47 120 |
| Cadets                      | 40 970 | 42 590 | 44 130 | 44 890 | 45 020 |
| Male Cadets                 | 31 640 | 31 680 | 32 220 | 32 390 | 32 350 |
| Female Cadets               | 9 330  | 10 910 | 11 910 | 12 500 | 12 660 |
| Cadet Force Adult Volunteer | 2 000  | 2 190  | 2 080  | 2 150  | 2 100  |
| Male Adult Volunteer        | 1 610  | 1 710  | 1 520  | 1 560  | 1 520  |
| Female Adult Volunteer      | 390    | 480    | 570    | 600    | 580    |
| Naval Service               | 5 640  | 5 640  | 5 990  | 5 710  | 5 860  |
| Cadets                      | 5 340  | 5 330  | 5 660  | 5 410  | 5 540  |
| Male Cadets                 | 3 890  | 3 780  | 3 860  | 3 560  | 3 520  |
| Female Cadets               | 1 450  | 1 550  | 1 800  | 1 850  | 2 020  |
| Cadet Force Adult Volunteer | 300    | 310    | 340    | 300    | 320    |
| Male Adult Volunteer        | 240    | 240    | 240    | 220    | 220    |
| Female Adult Volunteer      | 60     | 70     | 90     | 80     | 90     |
| Army                        | 27 400 | 28 850 | 29 970 | 31 440 | 31 420 |
| Cadets                      | 26 140 | 27 510 | 28 780 | 30 220 | 30 250 |
| Male Cadets                 | 20 230 | 20 460 | 21 010 | 21 850 | 21 920 |
| Female Cadets               | 5 910  | 7 050  | 7 760  | 8 370  | 8 340  |
| Cadet Force Adult Volunteer | 1 260  | 1 340  | 1 200  | 1 220  | 1 170  |
| Male Adult Volunteer        | 1 050  | 1 080  | 890    | 900    | 860    |
| Female Adult Volunteer      | 210    | 260    | 310    | 320    | 310    |
| Royal Air Force             | 9 940  | 10 290 | 10 240 | 9 890  | 9 840  |
| Cadets                      | 9 490  | 9 750  | 9 700  | 9 260  | 9 220  |
| Male Cadets                 | 7 520  | 7 440  | 7 350  | 6 980  | 6 910  |
| Female Cadets               | 1 970  | 2 310  | 2 350  | 2 280  | 2 310  |
| Cadet Force Adult Volunteer | 440    | 540    | 550    | 630    | 620    |
| Male Adult Volunteer        | 320    | 400    | 380    | 440    | 430    |
| Female Adult Volunteer      | 120    | 140    | 160    | 190    | 190    |

Source: DCDS Pers (RF&C), Single Services

|                                     |                        | Number                 | Т                    | Percentage in category |                         |       |  |
|-------------------------------------|------------------------|------------------------|----------------------|------------------------|-------------------------|-------|--|
|                                     | Total                  | Male                   | Female               | Total                  | Male                    | Femal |  |
| Community Cadet Forces              | 94 780                 | 69 210                 | 25 570               | 100%                   | 100%                    | 100%  |  |
| 10                                  | 1 330                  | 860                    | 460                  | 1.4%                   | 1.2%                    | 1.8%  |  |
| 11                                  | 2 040                  | 1 340                  | 700                  | 2.2%                   | 1.9%                    | 2.7%  |  |
| 12                                  | 6 260                  | 4 670                  | 1 600                | 6.6%                   | 6.7%                    | 6.2%  |  |
| 13                                  | 19 700                 | 14 910                 | 4 800                | 20.8%                  | 21.5%                   | 18.8% |  |
| 14                                  | 21 770                 | 16 020                 | 5 750                | 23.0%                  | 23.1%                   | 22.5% |  |
| 15                                  | 17 980                 | 13 050                 | 4 940                | 19.0%                  | 18.8%                   | 19.39 |  |
| 16                                  | 13 080                 | 9 300                  | 3 780                | 13.8%                  | 13.4%                   | 14.89 |  |
| 17                                  | 8 190                  | 5 870                  | 2 320                | 8.6%                   | 8.5%                    | 9.19  |  |
| 18                                  | 3 320                  | 2 390                  | 920                  | 3.5%                   | 3.5%                    | 3.69  |  |
| 19                                  | 1 120                  | 810                    | 300                  | 1.2%                   | 1.2%                    | 1.29  |  |
| Sea Cadet Corps <sup>2</sup>        | 13 920                 | 9 200                  | 4 720                | 100%                   | 100%                    | 100%  |  |
| 10                                  | 1 330                  | 860                    | 460                  | 9.5%                   | 9.4%                    | 9.89  |  |
| 11                                  | 2 040                  | 1 340                  | 700                  | 14.7%                  | 14.6%                   | 14.9  |  |
| 12                                  | 2 200                  | 1 450                  | 750                  | 15.8%                  | 15.8%                   | 15.89 |  |
| 13                                  | 2 290                  | 1 520                  | 770                  | 16.5%                  | 16.6%                   | 16.39 |  |
| 14                                  | 2 230                  | 1 490                  | 740                  | 16.0%                  | 16.2%                   | 15.89 |  |
| 15                                  | 1 780                  | 1 170                  | 610                  | 12.8%                  | 12.7%                   | 13.09 |  |
| 16                                  | 1 280                  | 870                    | 410                  | 9.2%                   | 9.4%                    | 8.89  |  |
| 17                                  | 770                    | 500                    | 270                  | 5.5%                   | 5.4%                    | 5.7%  |  |
| of which                            | 770                    | 500                    | 270                  | 5.5%                   | 5.4%                    | 5.75  |  |
| Sea Cadets                          | 12 290                 | 7 710                  | 4 580                | 100%                   | 100%                    | 100   |  |
| 10                                  | 1 330                  | 860                    | 460                  | 10.8%                  | 11.2%                   | 10.19 |  |
| 11                                  | 2 040                  | 1 340                  | 700                  | 16.6%                  | 17.4%                   | 15.3  |  |
| 12                                  | 2 200                  | 1 450                  | 750                  | 17.9%                  | 18.8%                   | 16.3  |  |
| 13                                  | 2 020                  | 1 270                  | 750                  | 16.4%                  | 16.5%                   | 16.3  |  |
| 14                                  | 1 770                  | 1 060                  | 710                  | 14.4%                  | 13.8%                   | 15.59 |  |
| 15                                  | 1 370                  | 790                    | 580                  | 11.1%                  | 10.3%                   | 12.69 |  |
| 16                                  | 970                    | 580                    | 390                  | 7.9%                   | 7.6%                    | 8.5%  |  |
| 17                                  | 590                    | 350                    | 250                  | 4.8%                   | 4.5%                    | 5.49  |  |
| Royal Marine Cadets                 | 1 630                  | 1 490                  | 140                  | 100%                   | 100%                    | 100   |  |
| 12                                  | -                      | -                      | -                    | -                      | -                       | 100   |  |
| 13                                  | 270                    | 250                    | 20                   | 16.8%                  | 16.9%                   | 15.5  |  |
| 14                                  | 460                    | 420                    | 40                   | 28.3%                  | 28.5%                   | 25.49 |  |
| 15                                  | 400                    | 380                    | 40                   | 25.3%                  | 25.2%                   | 26.8  |  |
| 16                                  | 310                    | 280                    | 20                   | 18.9%                  | 2 <i>5.2 %</i><br>19.0% | 17.69 |  |
| 17                                  | 180                    | 150                    | 20                   | 10.9%                  | 10.3%                   | 14.89 |  |
| Armur Codet Farra <sup>3</sup>      | 45 110                 | 33 490                 | 44 620               | 4000/                  | 400%                    | 4000  |  |
| Army Cadet Force <sup>3</sup><br>12 | <b>45 110</b><br>4 070 | <b>33 490</b><br>3 220 | <b>11 620</b><br>850 | <b>100%</b>            | <b>100%</b>             | 7 20  |  |
| 12                                  |                        |                        |                      | 9.0%                   | 9.6%                    | 7.39  |  |
|                                     | 9 960                  | 7 770                  | 2 200                | 22.1%                  | 23.2%                   | 18.99 |  |
| 14                                  | 10 470                 | 7 760                  | 2 700                | 23.2%                  | 23.2%                   | 23.39 |  |
| 15                                  | 9 020                  | 6 530                  | 2 480                | 20.0%                  | 19.5%                   | 21.49 |  |
| 16                                  | 6 180                  | 4 360                  | 1 820                | 13.7%                  | 13.0%                   | 15.69 |  |
| 17                                  | 3 770                  | 2 680                  | 1 100                | 8.4%                   | 8.0%                    | 9.49  |  |
| 18                                  | 1 640                  | 1 170                  | 470                  | 3.6%                   | 3.5%                    | 4.19  |  |
| Air Training Corps <sup>4</sup>     | 35 750                 | 26 520                 | 9 230                | 100%                   | 100%                    | 1009  |  |
| 13                                  | 7 450                  | 5 620                  | 1 830                | 20.8%                  | 21.2%                   | 19.89 |  |
| 14                                  | 9 070                  | 6 760                  | 2 300                | 25.4%                  | 25.5%                   | 24.99 |  |
| 15                                  | 7 190                  | 5 350                  | 1 840                | 20.1%                  | 20.2%                   | 19.99 |  |
| 16                                  | 5 620                  | 4 070                  | 1 550                | 15.7%                  | 15.3%                   | 16.8  |  |
| 17                                  | 3 650                  | 2 690                  | 960                  | 10.2%                  | 10.2%                   | 10.49 |  |
| 18                                  | 1 670                  | 1 220                  | 450                  | 4.7%                   | 4.6%                    | 4.9   |  |
| 19                                  | 1 120                  | 810                    | 300                  | 3.1%                   | 3.1%                    | 3.39  |  |

#### Notes:

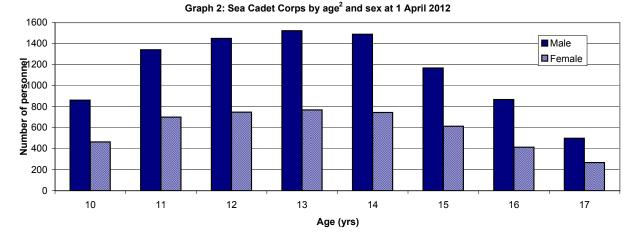
1. Totals include all Community Cadets but exclude all Community Cadet Force Adult Volunteers.

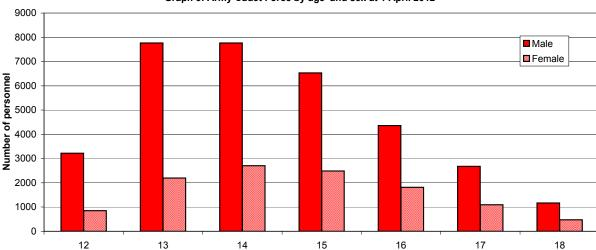
2. The lower age limit for the Sea Cadet Corps is 10 years (12 for Royal Marines Cadets) and the upper age limit is their 18th birthday.

3. The lower age limit for the Army Cadet Force is 12 years and in Year 8 and the upper age limit is 18 years and 9 months.

4. The lower age limit for the Air Training Corps is 13 years and the upper age limit is their 20th birthday.

## Strength of Single Service Cadet Forces<sup>1</sup> by Service, age and sex at 1 April 2012

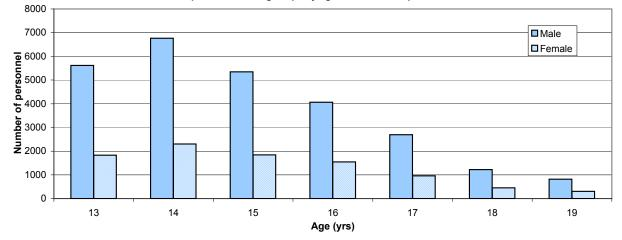




Graph 3: Army Cadet Force by age<sup>3</sup> and sex at 1 April 2012

#### Graph 4: Air Training Corps by age<sup>4</sup> and sex at 1 April 2012

Age (yrs)



#### Notes:

1. Totals include all Single Service Cadet Forces but exclude all Instructors.

2. The lower age limit for the Sea Cadet Corp is 12 years (13 for Royal Marines Cadets) and the upper age limit

3. The lower age limit for the Army Cadet Force is 12 years and in Year 8 and the upper age limit is 18 years

4. The lower age limit for the Air Training Corps is 13 years and the upper age limit is their 20th birthday.

## Table 8 - Combined Cadet Force Cadets<sup>1</sup> strengths by Service, age<sup>2</sup> and sex at 1 April 2012

|                      | Number |        |        | Percentage in category |       |        |  |  |
|----------------------|--------|--------|--------|------------------------|-------|--------|--|--|
|                      | Total  | Male   | Female | Total                  | Male  | Female |  |  |
| Combined Cadet Force | 45 020 | 32 350 | 12 660 | 100%                   | 100%  | 100%   |  |  |
| 12                   | 280    | 220    | 60     | 0.6%                   | 0.7%  | 0.5%   |  |  |
| 13                   | 4 100  | 2 930  | 1 160  | 9.1%                   | 9.1%  | 9.2%   |  |  |
| 14                   | 11 170 | 8 000  | 3 180  | 24.8%                  | 24.7% | 25.1%  |  |  |
| 15                   | 12 510 | 8 800  | 3 710  | 27.8%                  | 27.2% | 29.3%  |  |  |
| 16                   | 8 630  | 6 250  | 2 380  | 19.2%                  | 19.3% | 18.8%  |  |  |
| 17                   | 5 580  | 4 110  | 1 470  | 12.4%                  | 12.7% | 11.6%  |  |  |
| 18 and over          | 2 740  | 2 030  | 700    | 6.1%                   | 6.3%  | 5.6%   |  |  |
| Naval Service        | 5 540  | 3 520  | 2 020  | 100%                   | 100%  | 100%   |  |  |
| 12                   | 30     | 20     | 10     | 0.6%                   | 0.7%  | 0.5%   |  |  |
| 13                   | 340    | 190    | 160    | 6.2%                   | 5.3%  | 7.8%   |  |  |
| 14                   | 1 070  | 630    | 440    | 19.4%                  | 18.0% | 21.8%  |  |  |
| 15                   | 1 600  | 1 000  | 610    | 29.0%                  | 28.3% | 30.0%  |  |  |
| 16                   | 1 210  | 800    | 410    | 21.8%                  | 22.6% | 20.4%  |  |  |
| 17                   | 840    | 580    | 260    | 15.2%                  | 16.5% | 12.8%  |  |  |
| 18 and over          | 440    | 300    | 130    | 7.9%                   | 8.6%  | 6.6%   |  |  |
| of which:            |        |        |        |                        |       |        |  |  |
| Royal Navy           | 4 910  | 2 940  | 1 960  | 100%                   | 100%  | 100%   |  |  |
| 12                   | 30     | 20     | 10     | 0.7%                   | 0.7%  | 0.6%   |  |  |
| 13                   | 320    | 160    | 160    | 6.5%                   | 5.6%  | 7.9%   |  |  |
| 14                   | 960    | 530    | 430    | 19.6%                  | 17.9% | 22.0%  |  |  |
| 15                   | 1 440  | 850    | 590    | 29.4%                  | 29.0% | 30.0%  |  |  |
| 16                   | 1 040  | 640    | 390    | 21.1%                  | 21.8% | 20.1%  |  |  |
| 17                   | 740    | 480    | 250    | 15.0%                  | 16.5% | 12.8%  |  |  |
| 18 and over          | 380    | 250    | 130    | 7.7%                   | 8.5%  | 6.7%   |  |  |
| Royal Marines        | 630    | 580    | 60     | 100%                   | 100%  | 100%   |  |  |
| 12                   | -      | -      | -      | -                      | -     | -      |  |  |
| 13                   | 20     | 20     | -      | 3.6%                   | 3.8%  | -      |  |  |
| 14                   | 110    | 100    | 10     | 17.9%                  | 18.2% | 14.5%  |  |  |
| 15                   | 160    | 140    | 20     | 25.6%                  | 25.1% | 30.9%  |  |  |
| 16                   | 170    | 160    | 20     | 27.3%                  | 26.8% | 32.7%  |  |  |
| 17                   | 100    | 100    | 10     | 16.6%                  | 16.8% | 14.5%  |  |  |
| 18 and over          | 60     | 50     | -      | 8.8%                   | 9.2%  | -      |  |  |
| Army                 | 30 250 | 21 920 | 8 340  | 100%                   | 100%  | 100%   |  |  |
| 12                   | 200    | 160    | 40     | 0.7%                   | 0.7%  | 0.5%   |  |  |
| 13                   | 3 070  | 2 220  | 850    | 10.2%                  | 10.1% | 10.2%  |  |  |
| 14                   | 8 060  | 5 840  | 2 220  | 26.6%                  | 26.6% | 26.6%  |  |  |
| 15                   | 8 370  | 5 940  | 2 430  | 27.7%                  | 27.1% | 29.2%  |  |  |
| 16                   | 5 470  | 3 980  | 1 500  | 18.1%                  | 18.1% | 17.9%  |  |  |
| 17                   | 3 410  | 2 540  | 870    | 11.3%                  | 11.6% | 10.5%  |  |  |
| 18 and over          | 1 670  | 1 250  | 420    | 5.5%                   | 5.7%  | 5.0%   |  |  |
| Royal Air Force      | 9 220  | 6 910  | 2 310  | 100%                   | 100%  | 100%   |  |  |
| 12                   | 40     | 40     | -      | 0.5%                   | 0.6%  | -      |  |  |
| 13                   | 680    | 530    | 160    | 7.4%                   | 7.6%  | 6.8%   |  |  |
|                      | 2 040  | 1 530  | 520    | 22.2%                  | 22.1% | 22.4%  |  |  |
| 14                   |        |        | 670    | 27.5%                  | 27.1% | 29.0%  |  |  |
| 15                   | 2 540  | 1 870  | 670    |                        |       |        |  |  |
| 15<br>16             | 1 950  | 1 480  | 470    | 21.1%                  | 21.4% | 20.4%  |  |  |
| 15                   |        |        |        |                        |       |        |  |  |

#### Notes:

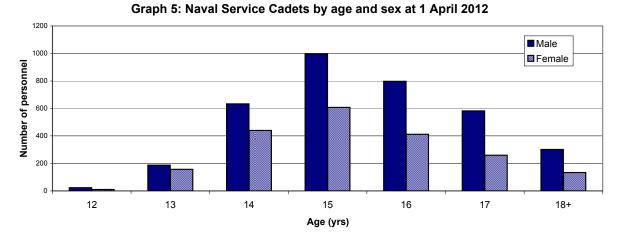
Source: DCDS Pers (RF&C), Single Services

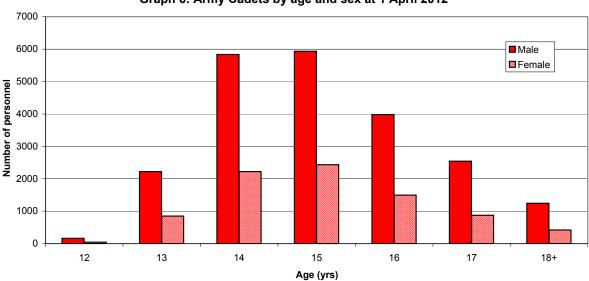
1. Totals include all Combined Cadet Force Cadets but exclude all Combined Cadet Force Adult Volunteers.

2. The lower age limit for the Combined Cadet Force is 12 years old and the upper age limit relates to the end of the summer holidays of their final year of school.

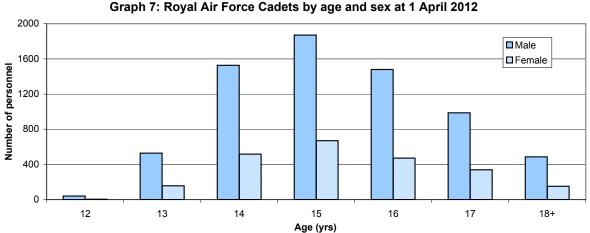
- denotes zero or rounded to zero, percentages are not shown.

## Strength of Combined Cadet Force<sup>1</sup> by service, age<sup>2</sup> and sex at 1 April 2012





Graph 6: Army Cadets by age and sex at 1 April 2012



#### Graph 7: Royal Air Force Cadets by age and sex at 1 April 2012

#### Notes:

1. Totals include all Combined Cadet Forces Cadets but exclude all Combined Cadet Force instructors. 2. The lower age limit for the Combined Cadet Force is 12 years old and the upper age limit relates to the end of the summer holidays of their final year of school.

## Table 9a - Community Cadet Force Adult Volunteers (CFAV) strengths by Service and sex at 1 April 2012

|   | Number |        |        | Percentage in category |      |        |
|---|--------|--------|--------|------------------------|------|--------|
|   | Total  | Male   | Female | Total                  | Male | Female |
| Community Cadet Forces Adult Volunteers | 24 080 | 17 520 | 6 560  | 100%                   | 100% | 100%   |
| Uniformed Adult Volunteer               | 16 280 | 12 000 | 4 280  | 68%                    | 68%  | 65%    |
| Non-Uniformed Adult Volunteer           | 7 800  | 5 520  | 2 270  | 32%                    | 32%  | 35%    |
| Sea Cadet Corps                         | 5 190  | 3 510  | 1 670  | 100%                   | 100% | 100%   |
| Uniformed Adult Volunteer               | 3 710  | 2 530  | 1 180  | 72%                    | 72%  | 70%    |
| Non-Uniformed Adult Volunteer           | 1 480  | 980    | 500    | 28%                    | 28%  | 30%    |
| Army Cadet Force                        | 8 380  | 6 150  | 2 230  | 100%                   | 100% | 100%   |
| Uniformed Adult Volunteer               | 8 380  | 6 150  | 2 230  | 100%                   | 100% | 100%   |
| Non-Uniformed Adult Volunteer           | -      | -      | -      | -                      | -    | -      |
| Air Training Corps                      | 10 510 | 7 860  | 2 660  | 100%                   | 100% | 100%   |
| Uniformed Adult Volunteer               | 4 190  | 3 310  | 880    | 40%                    | 42%  | 33%    |
| Non-Uniformed Adult Volunteer           | 6 320  | 4 540  | 1 780  | 60%                    | 58%  | 67%    |

Source: DCDS Pers (RF&C), Single Services

## Table 9b - Combined Cadet Force Adult Volunteers (CFAV) strengths by Service and sexat 1 April 2012

|                                       | Number |       |        | Percentage in category |      |        |
|---------------------------------------|--------|-------|--------|------------------------|------|--------|
|                                       | Total  | Male  | Female | Total                  | Male | Female |
| Combined Cadet Force Adult Volunteers | 2 100  | 1 520 | 580    | 100%                   | 100% | 100%   |
| Naval Service                         | 320    | 220   | 90     | 100%                   | 100% | 100%   |
| Uniformed Adult Volunteer             | 320    | 220   | 90     | 100%                   | 100% | 100%   |
| Non-Uniformed Adult Volunteer         | -      | -     | -      | -                      | -    | -      |
| Royal Navy                            | 260    | 180   | 80     | 100%                   | 100% | 100%   |
| Uniformed Adult Volunteer             | 260    | 180   | 80     | 100%                   | 100% | 100%   |
| Non-Uniformed Adult Volunteer         | -      | -     | -      | -                      | -    | -      |
| Royal Marines                         | 50     | 40    | 10     | 100%                   | 100% | -      |
| Uniformed Adult Volunteer             | 50     | 40    | 10     | 100%                   | 100% | -      |
| Non-Uniformed Adult Volunteer         | -      | -     | -      | -                      | -    | -      |
| Army                                  | 1 170  | 860   | 310    | 100%                   | 100% | 100%   |
| Uniformed Adult Volunteer             | 1 170  | 860   | 310    | 100%                   | 100% | 100%   |
| Non-Uniformed Adult Volunteer         | -      | -     | -      | -                      | -    | -      |
| Royal Air Force                       | 620    | 430   | 190    | 100%                   | 100% | 100%   |
| Uniformed Adult Volunteer             | 620    | 430   | 190    | 100%                   | 100% | 100%   |
| Non-Uniformed Adult Volunteer         | -      | -     | -      | -                      | -    | -      |

Source: DCDS Pers (RF&C), Single Services